Review on Optimization of Machining Parameters for Milling Operations

Vishal Sharma¹, Ankush², Amanpreet Singh³, Hardildeep Singh⁴, Nikhil Sharma⁵, Gurveen Singh⁶

Dept. of mechanical engineering ^{1.2} DAV Institute of Engineering and Technology, Kabir Nagar, Jalandhar-144008, Punjab, INDIA

Abstract - Machines increases the efficiency of a manufacturing plant in terms of time, quality or quantity. It becomes very difficult to get both quality and quantity at the same time so we need a balanced value to attain maximum efficiency. It is possible only if machining parameters are optimized to do so. This paper puts an attempt to review milling machining parameters optimization for surface roughness, material removal rate, Production cost etc. using various techniques like Taguchi, Genetic Algorithm (GA), Response Surface Methodology (RSM) Artificial Neural Network (ANN), ANOVA, Ant Colony Optimization (ACO), Particle Swarm Optimization (PSO) and provide an idea how input parameters are optimized using above techniques to fulfill our objectives.

Keywords: Optimization techniques, milling machining, surface roughness, material removal rate, depth of cut.

I. INTODUCTION

Milling machine is one of the most common machines used in industry and machine shops for machining parts to precise sizes and shapes. A milling machine is considered superior to other machines in terms of accuracy and better surface finish. Every manufacturing industry is trying to achieve the high-quality products in a very short period of time with less input. In a milling machine, there are many process parameters like spindle speed, feed rate, depth cut, coolant, tool of geometry etc. which affect required quality parameters and hence these must be optimized. Optimization doesn't mean to achieve maximum or minimum values of something rather it is that random value corresponding which we get best results. So in this paper, we had made an attempt to review the literature available on optimization of milling machining parameters using various techniques.

We observe that each pioneer was following some certain steps for optimization which were similar to each other and can be given as:

- > Determination of optimization objective/objectives.
- > Design of experimentation and Data Collection.
- > Analysis using selected technique.
- ➤ Experimentation
- ≻ Confirmatory Test

≻ Result Interpretation

II. LITERATURE REVIEW

Many researchers have optimized various parameters according to objectives of optimization using different DOE technique sand analysis methods:

M.Tolouei Rad et.al [1] in 1997 focused on minimizing production time and cost. Using constraints as machining power, surface finish requirement and cutting force permitted by the rigidity of tool. He used the method of feasible directions as an optimization technique. The method of feasible direction chosen by him was the quickest method of solving optimization models till date. He found that NC machines can reduce lead time considerably but the machining time is almost the same as in conventional machining when machining parameters are selected from machining databases or handbooks. That's why he went for this optimization. After optimization using proposed technique, he found 38% cost saving 42% time saving and 350% increase in total profit rate.

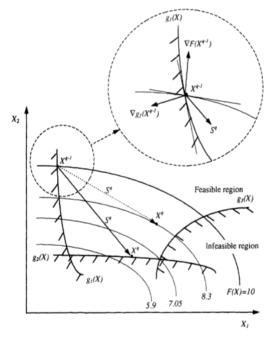


Fig.2.1 Plot of method of feasible direction (Profit Maximization) V.Tandon et.al [2] in 2002 focused on production cost reduction using Particle Swarm Optimization (PSO) coupled with Artificial Neural Network (ANN) as a predictive model. According to them in order to increase productivity process parameters should be assigned according to the NC tool path in addition to the condition of the part, tool, setup, and machine. To optimize the cutting time and cutting cost he used cutting velocity, feed per tooth and cutting force as constraints. After experimentation, he found that cutting time reduced by 35% and the cutting cost dropped to 4.086\$ corresponding to spindle speed of 1500RPM, the feed rate of 122.39mm/min, the force of 0.3N and 12 effective number of generation.

J.A.Ghani et.al [3]in 2007 have optimized spindle speed, feed rate and depth of cut in order to achieve minimum Surface Roughness(Ra) and cutting forces (Fc) on CNC end milling. DOE used is Taguchi while analysis is done using S/N ratio approach. Optimized values of parameters are: cutting speed 355m/min (level 2), feed rate 0.1mm/tooth (level 0) and depth of cut 0.5 mm (level 1) [for min. Ra], 0.3 mm (level 0) [for min. Fc]. According to Pareto ANOVA confirmatory analysis, it was concluded that for low values of Ra and Fc we should use low feed rates, low depth of cut and high spindle speed to remove more material. Order of significance can be given as interaction between feed rate and depth of cut > spindle speed > depth of cut > feed rate.

Julie Z. Zhang et.al [4] in 2009introduced a new optimization parameter i.e. noise with 3 levels similar to as that of cutting speed, feed rate and depth of cut. The analysis was done using Taguchi technique and optimized values are found by plotting graphs of S/N ratio and surface roughness VS optimization parameter. Results were interpreted as 3500 rpm spindle speed (level 3), feed rate 762mm/min (level 2) and depth of cut 0.60μ m (level 3). The confirmatory test found surface roughness of .58µm after 15 confirmation which is very close to 0.60 µm found experimentally and also proved that if noise factor tool wear would be negligible then another noise factor that is temperature variation would be insignificant too (certain range).

C.C.Taso [5] in 2009 optimized the cutting speed, feed rate, depth of cut, different coatings, helix angle, primary relief angle, cutter diameter and width of cut in order to get low flank wear and surface roughness in end milling process. Grey-Taguchi method was used for optimization. He found order of significance of input parameters for individual optimization objective parameter and from that he concluded composite factor significance order as: cutter diameter (50.3% significance)> feed rate (15.3%significance)> helix angle (12.5%significance)> primary relief angle (5.1%significance) while coating typing, spindle speed, width of cut and depth of cut were having negligible significance. The optimization reduced flank wear from 0.177mm to 0.0667mm and surface roughness from 0.44μ m to 0.24μ m.

R. Jalili Saffar et.al [6] in 2009 added a new optimization objective i.e. tool deflection along with surface roughness and tool life. However, tool deflection was only significant for the tools having a low diameter. Determination of cutting forces and tool deflection was done on the basis of conventional models and formulas. Parameters were optimized using Genetic Algorithm with 0.8-6.3µm range of surface finish, min tool life of 60-120 min, max 500N cutting force and max vibration amplitude of 2µm as constraints. The result found after experimentations were: 23.56m/min cutting speed,25mm/min feed rate,3mm axial depth of cut and 1.5mm radial depth of cut.




Fig.2.2 Effect of tool deflection on the machined surface without using optimized results

O. Zarei et.al [7] in 2009 optimized the multi pass face milling via harmony search algorithm. He found optimum values for a number of passes, speed, depth of cut and feed for each pass to yield minimum production cost. Harmony search algorithm was compared with genetic algorithm and results found were better than a genetic algorithm. The values of parameters to be optimized by HS algorithm found as: No. of passes = 3, feed per tooth = 0.453 mm/tooth, spindle speed = 60.75mm/min, surface roughness = 6.59 μ m and cost was 0.446\$ and for GA are: No. of passes = 4, feed per tooth = 0.319 mm/tooth, spindle speed = 60mm/min, surface roughness = 3.2 μ m and cost is 0.536\$ Hence cost reduced by HS Algorithm.

Sanjit Moshat et.al [8] in 2010used Principle Component Analysis (PCA) based Taguchi method for multi objective optimization of CNC end milling process. They used PCA based Taguchi as they found their optimization objectives i.e. Surface roughness and Material Removal Rate are highly co-related however Taguchi assume that output is not co-related. Using PCA they converted the correlated response to Principle components and out of 2 components one having Accountability Proportion (AP) 0.951 was taken into account and other (.049) was neglected. The disadvantage of this technique is the difficulty in interpreting principle components physically as if these are mathematical only. Optimized values of input parameters were: spindle speed 300rpm (level 1), feed rate 70mm/min (level 3) and depth of cut 0.8mm (level 3).

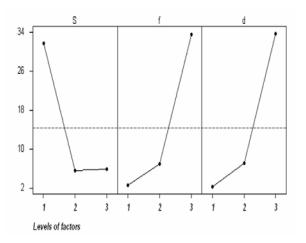


Fig.2.3 S/N Ratio plot (Evaluation of optimal setting)

R.Venkata Rao and Pawar [9] in 2010 focused over maximization of production rate, as large industries have attempted to introduce the FMS (flexible manufacturing system) to sustain in the competitive market. The optimization was done using artificial bee colony (ABC), particle swarm optimization (PSO), simulated annealing (SA) techniques with arbor strength, arbor deflection and cutting power as their constraints. Feed rate, cutting speed and depth of cut were optimized by them and results were 3.240 min, 3.240 min and 3.263 min for ABC, PSO and SA respectively. Results concluded that ABC and PSO required less iteration than SA.

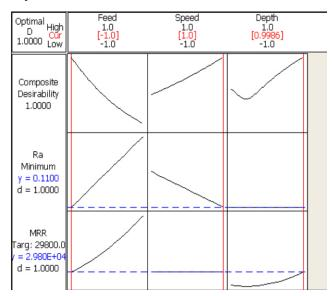


Fig.2.4 Optimization parameters for finishing case

M.R.Yazdi and A.Khorram [10] in 2010 used Response surface methodology (RSM) and Artificial neural network (ANN) for optimizing cutting speed, feed rate and depth of cut to improve surface finish and material removal rate. They used 3 levels of factors for finishing and rough machining. Results were interpreted using both techniques and found to be very close to each other. For rough machining case, both of them depicted that as speed increases and feed decreases the value of surface roughness goes down while with an increase in depth of cut, feed ratio and their relation the MRR increases. For the finishing case, both techniques show that with an increase in feed rate, depth of cut and their relation MRR increases. From their results, it can be concluded that data coverage and accuracy of ANN is more than RSM.

Wen-an Yang [11] in 2011 optimized the multi pass face milling by using particle swarm intelligence. In order to reduce production time and decrease the cost of production and enhance profit rate by controlling parameters like Machine power, Cutting Force, Feed rate and surface roughness. Yang concluded the results in comparison to experiment performed by Shanmugam, Saha, An chen by using the values of total stock removal of 8mm & 15 mm, so by comparing and plotting results, he concluded that results were better using Particle Swarm Optimization technique.

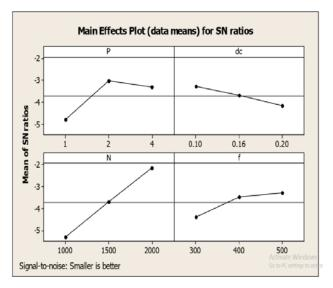


Fig.2.5 S/N Ratio plot for various input parameter

Tao Fu et.al [12] in 2012 focused three directional cutting forces (feed force, radial force and tangential force) optimization objective. In their experimentation, they evaluated spindle speed, feed per tooth and depth of cut using Taguchi method and grey relational analysis coupled with PCA. They used grey relational analysis to reduce multi objective problem to single objective problem and PCA was used to find weightage factor. After experimentation, Reduced 3 directional cutting forces were found for values corresponding to spindle speed 2400 rpm, feed per tooth 0.10mm per tooth and 0.2 mm depth of cut.

Milon D.Selvam et.al [13] in 2012 used Taguchi Technique for experiment design and analysis was done

using S/N Ratio first and then by Genetic Algorithm for face milling. Results obtained by Taguchi and Genetic Algorithm for surface roughness was 0.975 μ m with 4.308% error and 0.88 μ m with 4.625% error from predicted value respectively. Genetic Algorithm served the purpose to fine tune the results obtained by Taguchi and confirms the results as both the values were very close. Parameters optimized by them according to their significance order was spindle speed> no. of passes> feed rate> depth of cut. Optimum values for these parameters were: 3 for no. of passes, 0.1162 for depth of cut, 1999rpm for spindle speed and 497.7mm/min for feed rate.

Thepsonthi et.al [14] in 2012 worked for multi objective optimization of micro milling. It was seen that most of the parameters which were insignificant in the macro milling became significant for micro milling like vibration, temperature, tool deflection, micro structure of work piece etc. They used titanium alloy as work piece which is difficult to process but have wide applications in medical devices and implant. He has taken surface roughness and burr formation as optimization objective and concerned to lower the both Particle Swarm optimization (PSO) is used as an optimization technique. Burr formation was measured with burr width and it was more in up milling than down milling. Optimized result has shown that it is better to go with spindle speed tested (60k rpm) and at the highest feed per tooth (50 µm). The significance of parameters can be given in order of Axial Depth of Cut (ADOC)> Feed Rate> Spindle Speed.

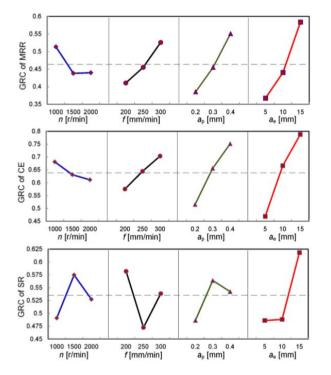


Fig.2.6 Main effect on grey relational coefficient for each factor

Jihong Yan and Li [15] in 2013 apart from traditional optimization focused on non-conventional optimization as they considered cutting energy as one of the optimization objectives. They presented factors analysis affecting the cutting energy, material removal rate and surface roughness at face milling. For these optimization objectives, spindle speed, feed rate, depth of cut and width of cut were evaluated and optimized using Grey-Taguchi Method and optimized values were 1000rpm for spindle speed(level 1), 300mm/min for feed rate(level 3), 15mm for width of cut(level 3) and 0.4mm for depth of cut(level 3). After optimization they found that parameters were significant according to order: Width of cut> Depth of cut> Feed rate> Spindle speed. Using this optimization technique they were able to reduce the cutting energy by 18.1% as compared to traditional objective optimization.

Lohithaksha et.al [16] in 2013 worked over reducing surface roughness and increasing material removal rate for end milling process. They used Taguchi for experiment planning, grey relational analysis for combining multiple responses into one numerical score and to determine the optimum value of evaluated parameters. ANOVA was used by them as a confirmatory test and to find a most significant factor. Cutting speed, feed rate and Depth of cut were the parameters optimized by them. They found optimum values as: 75m/min for spindle speed (level 3), 0.06mm/tooth for feed rate (level 1) and 0.4mm for depth of cut (level 2). Corresponding to these optimum values Surface Roughness was found to be 0.19µm and 7.21cu.mm/sec. Experimentation after using optimized values found 64.8% improvement in MRR and 9.52 % improvement in surface roughness. Order of significance was concluded as cutting speed> feed rate> depth of cut.

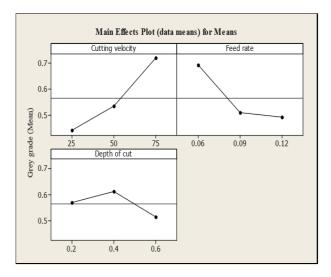


Fig.2.7 S/N Ratio plot for various input parameters

Emel Kuramet. al. [17] in 2013 optimized tool wear, forces on tool and surface roughness by varying spindle speed, feed per tooth and depth of cut. First, the experiments were carried out using a micro mill on aluminum alloy. The design of experimentation was done using Taguchi's L9 orthogonal array. In the second stage, S/N ratio analysis was done in order to reduce the signal to noise ratio. Then single optimization of parameters was done using ANOVA (Analysis Of Variance). However, in order to achieve multi optimization of the parameter, grey relational analysis was used and significance of these results was done from ANOVA results. It was concluded that spindle speed was a most significant factor for all responses except surface roughness. From surface roughness, the feed rate was a more significant factor. From multi objective optimization results it was found that best combination values minimizing tool wear, Fx, Fy and Ra were spindle speed of 10,000 rpm, feed per tooth of 0.5µm and depth of cut of 50µm.

Ali R .Yildiz [18] in 2013 introduced a new optimization technique that is hybrid differential evolution algorithm. He optimized the machining parameters using this technique and compared the result with other techniques. Like other researchers, his objective function is also production time and cost and constraints were: Machining power, Cutting force permitted by tool rigidity and surface finish requirement. Using proposed approach results were found to be better than other techniques like Method of feasible direction, Genetic algorithm etc. Final values for reduced cutting cost, time and overall cutting rate were 10.90\$, 5.00 min, 2.82/minute respectively.

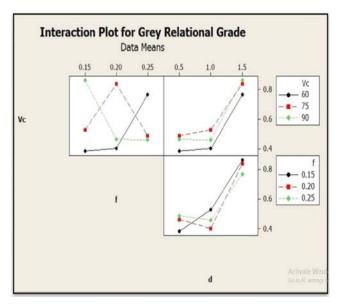


Fig.2.8 GRG Variation to find optimized values and significance of various factors

Reddy Sreenivasulu [19] in 2014 studied the effect of cutting speed, feed rate and depth of cut on delamination, damage factor and surface roughness using end milling.

He had used Taguchi technique for desirability function analysis. He found that as spindle speed increases desirability factor decreases, desirability first decrease and then increase as feed rate increases and for increasing depth of cut desirability factor increase and from here he concludes that optimum parameter combination for least delamination and surface roughness were: 1000rpm for cutting speed(level 1), 200mm/min for feed rate(level 1) and 1.5 mm for depth of cut (level 3).Order of significance was concluded as feed rate> depth of cut > cutting speed.

Abhishek Kumbhar et.al [20] in 2015has optimized the parameters of CNC end milling using Grey Taguchi method. Parameters that were chosen for optimization include spindle speed, feed rate and depth of cut and these all were optimized to get low values of surface roughness (Ra) and high material removal rate (MRR). After applying Grey relational analysis result were plotted on the basis of grey relational grade (GRG). The optimized values of parameters are: cutting speed 75m/min (level 2), feed rate 0.15mm /rev (level 1) and depth of cut 1.5mm (level 3). Confirmatory tests were satisfactory and reduce Ra by 24.86% and MRR by 23.99%. Conclusion showed that depth of cut was the most significant factor followed by feed rate and cutting speed.

III. CONCLUSION

1. It was found that Taguchi technique coupled with other analysis techniques like Grey Relational Analysis, PCA etc. is very helpful for researchers. As research getting advanced the optimization techniques shifts from conventional (LPP, Factorial method etc.) to nonconventional (PCA, Artificial bee colony etc.) and found better than conventional ones.

2. The results obtained by using PCA and Artificial bee colony (ABC) are found more accurate even with less number of iterations as compare to others.

3. Most of the researchers have considered spindle speed, feed rate and depth of cut as input parameters and some of the researchers had also considered tool geometry parameters like helix angle, diameter, relief angle etc. as the input parameter.

4. It was found that as depth of cut and feed rate increases simultaneously tool deflection increases.

5. It was found that the tool geometry and cutting force parameters were more significant as compared to other (n, f, and d)parameters.

6. Order of significance for parameters to be optimized is not certain. It varies for optimization objectives, different tools, and work piece material. 7. Most of the researchers have done research by taking surface roughness (quality factor) and material removal rate (quantity factor) as optimization objectives.

REFERENCES

- M.Tolouei-Rad and I.M. Bidendhi, "On the optimization of machining parameters for milling operations" International Journal of Machine Tools. Vol. 37, No. I, 1-16, (1997).
- [2] V. Tandon, H. El-Mounayri, H. Kishawy, "NC end milling optimization using evolutionary computation" International Journal of Machine Tools & Manufacture, vol.47, (2002).
- [3] J.A. Ghani, I.A. Choudhury, H.H. Hassan, "Application of Taguchi method in the optimization of end milling parameters", Journal of Materials Processing Technology, vol. 1045, 84 -92, (2004).
- [4] Julie Z. Zhang a, Joseph C. Chen b, E. Daniel Kirby, "Surface roughness optimization in an end-milling operation using the Taguchi design method", Journal of Materials Processing Technology, Vol. 184, 233-239, (2007).
- [5] C.C. Taso "Grey–Taguchi method to optimize the milling parametersof aluminum alloy", International of Journal Advance Manufacturing and Technology, Vol. 40, 41-48, (2009).
- [6] R.JaliliSaffar, M.R.Razfar, A.H.Salimi,and M.M.Khani, "Optimization of machining Parameters to minimize tool deflection in the End milling operation using genetic algorithm", World Applied Sciences Journal, Vol. 6(1),64-69, (2009).
- [7] O.Zarei, M.Fesanghary, B.Farshi, R.Jalili, M.R.Razfar, "Optimization of multi-pass face-milling via harmony search algorithm", Journal of material processing technology, 2386-2392, (2009).
- [8] Sanjit Moshat, SauravDatta, AsishBandyopadhyay and Pradip Kumar Pal, "Optimization of CNC end milling process parameters using PCA-based Taguchi method", International Journal of Engineering, Science and Technology, Vol. 2, No.1,92-102, (2010).
- [9] R. VenkataRao, P.J. Pawar, "Parameter optimization of a multi-pass milling process using non-traditional optimization algorithms", Applied Soft Computing, Volume 10(2), 445-456, (2010).
- [10] M.R.SoleymaniYazdi, A.Khorram, "Modeling and Optimization of Milling Process by using RSM and ANN Methods", IACSIT International Journal Engineering and Technology, Vol. 2, No. 5, 474-480, (2010).
- [11] Wen-an Yang & Yu Guo & Wenhe Liao, "Multi-objective optimization of multi-pass face milling using particle swarm intelligence" International Journal of Advance Manufacturing and Technology, vol.56, 429-443, (2011).
- [12] Tao Fu, Jibin Zhao, Weijun Liu, "Multi-objective optimization of cutting parameters in high-speed milling based on grey relational analysis coupled with principal component analysis", Frontiers of Mechanical Engineering, Vol.7(4), 445-452, (2012).
- [13] MilonD.Selvam,Dr.A.K.ShaikDawood,Dr.G.Karpagam, "Opti mization of machining parameters for Face milling operation in a vertical CNC milling machine using genetic algorithm", IRACST – Engineering Science and Technology: An International Journal (ESTIJ), Vol.2, No. 4, 544-548, (2012).

- [14] Thanongsak Thepsonthi & Tuğrul Özel "Multi-objective process optimization for micro-end milling of Ti-6Al-4V titanium alloy", International Journal of Advance Manufacturing Technology, Vol. 63, 903-914, (2012).
- [15] Jihong Yan, Lin Li, "Multi-objective optimization of milling parameters e the trade-offs between energy, production rate and cutting quality", Journal of Cleaner Production, Vol. 52, 462-471, (2013).
- [16] Lohithaksha M. Maiyar, Dr. R. Ramanujan, K.Venkatesan, Dr. J. Jerald, "Optimization of machining parameters for end milling of Inconel 718 Super Alloy using Taguchi based Grey Relational Analysis", Inproceedings of International Conference on Design and Manufacturing, Procedia Engineering, vol. 64, 1276-1286, (2013).
- [17] EmelKuram, Babur Ozcelik, "Multi-objective optimization using Taguchi based grey relational analysis for micro-milling of Al 7075 material with ball nose end mill" Measurement 46, 1849-1864, (2013).
- [18] Ali R. Yildiz "A new hybrid differential evolution algorithm for the selection of optimal machining parameters in milling operations" Applied Soft Computing 13, 1561-1566, (2013).
- [19] Reddy Sreenivasulu, "Optimization of machining parameters during End Milling of GFRP composites by desirability function analysis using Taguchi technique", In: Proceedings of5th International & 26th All India Manufacturing Technology, Design and Research Conference (AIMTDR 2014), December 12th–14th 2014, IIT Guwahati, Assam, India, 338-1 to 338-5.
- [20] Abhishek Kumbhar, Rohit Bhosale, AmitModi, Shalaka Jadhav, Suresh Nipanikar, AdityaKulkarni, "Multi-objective optimization of machining parameters in CNC milling and milling of stainless steel 304", International Journal of Innovative Research in Science, Engineering and Technology, Vol.4, 19-26, (2015).
- [21] D. Karaboga, "An idea based on honey bee swarm for numerical optimization, Technical Report TR06", Computer Engineering Department, Erciyes University, Turkey, (2005).
- [22] D. Karaboga, B. Basturk, "A powerful and efficient algorithm for numerical functionoptimization: artificial bee colony (ABC) algorithm", Journal of Global Optimization39, 459– 471, (2003).
- [23] D. Karaboga, B. Basturk, "On the performance of artificial bee colony (ABC) algorithm", Applied Soft Computing 8, 687–697, (2008).
- [24] J. Ciurana, G. Arias, T. Ozel, "Neural network modeling and particle swarmoptimization (PSO) of process parameters in pulsed laser micromachining ofhardened AISI H13 Steel", Materials and Manufacturing Processes 24 (3), 358–368, (2009).
- [25] R.V. Rao, P.J. Pawar, R. Shankar, "Multi-objective optimization of electro-chemicalmachining process parameters using a particle swarm optimization algorithm", Journal of Engineering Manufacture 122, 949– 958, (2008).
- [26] P. Sathiya, S. Aravindan, A. NaroolHaq, K. Paneerselvam, "Optimization of frictionwelding parameters using evolutionary computational techniques", Journal ofmaterial Processing Technology 209 (5), 2576–2584, (2009).
- [27] J. Zhai, Z. Duan, Y. Li, J. Deng, D. Yu, "PSO based neural network optimization and itsutilization in a boring machine",

Journal of Material Processing Technology 178 (1–3), 19–23, (2006).

- [28] Y.C. Shin, Y.S. Joo, "Optimization of machining conditions with practical constraints", International Journal of Production Research 30, 2907–2919, (1992).
- [29] J. Wang, "Multiple objective optimizations of machining operations based on neuralnetworks", International Journal of Advanced Manufacturing Technology 8, 235–243, (1993).
- [30] A.I. Sonmez, A. Baykasoglu, T. Dereli, I.H. Filiz, "Dynamic optimization of multipass milling operations via geometric programming", International Journal of machine Tools & Manufacture 39, 297–332, (1999).
- [31] J.S. Agapiou, "The optimization of machining operations based on a combined criterion—Part 2. Multi-pass operations", Journal of Engineering for Industry, 508–513, (1992).
- [32] M.S. Shanmugam, S.V.B. Reddy, A.A. Narendran, "Selection of optimal conditions in multi-pass face-milling using a genetic algorithm", International Journal of Machine Tools & Manufacture 40, 401–414, (2000).
- [33] E. Elbeltagi, T. Hegazy, D. Grierson, "Comparison among five evolutionary based optimization algorithms", Advanced Engineering Informatics 19, 43–53, (2005).
- [34] Y.M.Lui, C.J. Wang, "A modified genetic algorithm based optimization of milling parameters", International Journal of Advanced Manufacturing Technology 15, 796–809, (1999).
- [35] Z.G. Wang, M. Rahman, Y.S. Wong, J. Sun, "Optimization of multi-pass milling usingparallel genetic algorithm and parallel genetic simulated annealing", International Journal of Machine Tools & Manufacture 45, 1726–1734, (2005).
- [36] N. Baskar, P. Asokan, R. Saravanan, G. Prabhaharan, "Selection of optimal machining parameters for multi-tool milling operations using a genetic algorithm", Journal of Material Processing Technology 174, 239–249, (2006).
- [37] [37] G.C. Onwubolu, "Performance-based optimization of multi-pass face millingoperations using tribes", International Journal of Machine Tools & Manufacture 46, 717–727, (2006).
- [38] [A.R. Yildiz, "A novel hybrid immune algorithm for optimization of machiningparameters in milling operations", Robotics and Computer-Integrated Manufacturing25 (2), 261–270, (2009).
- [39] O. Zarei, M. Fesanghary, B. Farshi, R.J. Saffar, M.R. Razfar, "Optimization of multipassface-milling via harmony search algorithm", Journal of Materials Processing Technology 209, 2386–2392, (2009).
- [40] N. Karaboga, "A new design method based on artificial bee colony algorithm fordigital IIR filters", Journal of the Franklin Institute 346, 328–348, (2009).
- [41] J. Kennedy, R. Eberhart, "Particle swarm optimization", in: Proceedings of IEEE international Conference on Neural Networks, vol. 4, 1942–1948, (1995).
- [42] N. Chakraborty, R. Jayakanth, S. Das, E.D. Calisir, S. Erkoc, "Evolutionary and geneticalgorithms applied to Li+–C system: calculations using differential evolution andparticle swarm algorithm", Journal of Phase Equilibria and Diffusion 28 (2), 40–149, (2007).
- [43] N. Chakrabarti, S. Das, R. Jayakanth, R. Pekoz, S. Erkoc, "Genetic algorithms applied Li + ions contained in carbon nanotubes: an investigation using particle

swarmoptimization and differential evolution along with molecular dynamics", Materialand Manufacturing Processes 22 (5–6), 562–569, (2007).

- [44] N. Metropolis, A. Rosenbluth, M. Rosenbluth, A. Teller, E. Teller, "Equation of statecalculations by fast computing machines", Journal of Chemical Physics 21, 1087–1092, (1953).
- [45] [45] F. Bergh, A.P. Engelbrecht, "A study of particle swarm optimization particle trajectories", Information Sciences 176, 937–971, (2006).
- [46] R. Joshi, A.C. Sanderson, "Minimal representation multisensor fusion using differentialevolution", IEEE Transactions on Systems, Man, and Cybernetics Part A29 (1), 63–76, (1999).
- [47] M.H. Lee, C. Han, K.S. Chang, "Dynamic optimization of a continuous polymerreactor using a modified differential evolution", Industrial and Engineering Chemistry Research 38 (12), 4825–4831, (1999).
- [48] J.P. Chiou, F.S. Wang, "Hybrid method of evolutionary algorithms for staticand dynamic optimization problems with application to a fed-batchfermentationprocess", Computers and Chemical Engineering 23 (9), 1277–1291, (1999).
- [49] B.V. Babu, K.K.N. Sastry, "Estimation of heat transfer parameters in a trickle-bed reactor using differential evolution and orthogonal collocation", Computers & Chemical Engineering 23, 327–339, (1999).
- [50] A.R. Yildiz, "Hybrid Taguchi-differential evolution algorithm for optimizationof multi-pass turning operations", Appl. Soft Comput. J. (2012), doi:10.1016/j.asoc.2012.01.012.
- [51] A.G. Krishna, "Optimization of surface grinding operations using a differentialevolution approach", Journal of Materials Processing Technology 183, 202–209, (2007).
- [52] L. Wang, Y. Xu, L. Li, "Parameter identification of chaotic systems by hybrid Nelder–Mead simplex search and differential Evolution Algorithm", Expert Systems with Applications 38 (4), 3238–3245, (2011).
- [53] Isaacs, T. Ray, W. Smith, "A hybrid evolutionary algorithm with simplex local search", in: IEEE CEC, 1701–1708, (2007).
- [54] F.S. Wang, C.H. Jing, G.T. Tsao, "Fuzzy-decision-making problems of fuel ethanol production, using a genetically engineered yeast", Industrial & Engineering Chemistry Research 37 (8), 3434–3443, (1998).